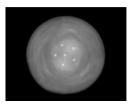


All-Fiber Photonic Lantern

Product Overview

The Photonic Lantern offers a single component multiplexer/demultiplexer for mode division multiplexing using Few Mode Fibers (FMFs). Unlike alternative approaches the fiber lantern is fabricated in the same medium as the fiber transmission and offers optimum performance in a single component, compact format. Phoenix utilizes in-house proprietary technology to fabricate the lantern to offer the best performance. Available in 3 or 6 fiber inputs the lantern is compatible with commercially available FMF.






Product Details

The all-fiber Lantern is an adiabatic taper that provides a low loss transition from the input fibers to the modes supported by the waveguide at its output. In general, the taper output FMF does not match that of the system FMF, which will create both insertion loss (IL) and mode dependent loss (MDL). Therefore, mode matching is important to optimize the performance from SMF's to system FMF. Incorporated within the Phoenix Photonic Lantern is matching between the multimode taper output to the transmission FMF.

Features

- 3 or 6 input fibers
- Compact design
- Custom fiber design
- Good MDL
- Low loss







All-Fiber Photonic Lantern

Technical Information

Phoenix optical specification is based on launching into commercially available FMF, which is aligned and attached prior to delivery.

3-port fiber lantern

| Parameter | | Specification |
|--|----|---------------------------|
| No. of input fibers | | 3 |
| Input fiber | | Corning SMF28 |
| Connectors | | Optional – please specify |
| Output fiber ¹ | | OFS two mode graded index |
| Fiber coating | | 245mm acrylate |
| Insertion loss ² | dB | <4.0 (max) |
| Mode dependent loss (MDL) ³ | dB | <2.0 (max) |
| Polarization dependent loss | dB | <0.5 (max) |
| Wavelength range | nm | 1500 - 1620 |

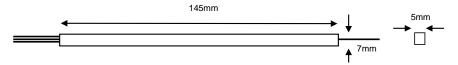
¹ Alternative FMF fiber can be offered

6-port fiber lantern

| Parameter | | Specification |
|--|----|---------------------------|
| No. of input fibers | | 6 |
| Input fiber | | Corning SMF28 |
| Connectors | | Optional – please specify |
| Output fiber ¹ | | OFS four mode step index |
| Fiber coating | | 245mm acrylate |
| Insertion loss ² | dB | <4.0 (max) |
| Mode dependent loss (MDL) ³ | dB | <2.0 (max) |
| Polarization dependent loss | dB | <0.5 (max) |
| Wavelength range | nm | 1500 - 1620 |

Packaging

Below is the component version. Also available in benchtop format. Please contact us for further information.



For more information please contact Phoenix sales: sales@phoenixphotonics.com or visit us at www.phoenixphotonics.com



² Maximum across all fibers, excluding connectors – loss is fiber-in to fiber-out.

³ Maximum MDL across all fibers

¹ Alternative FMF fiber can be offered 2 Maximum across all fibers, excluding connectors

³ Maximum MDL across all fibers